

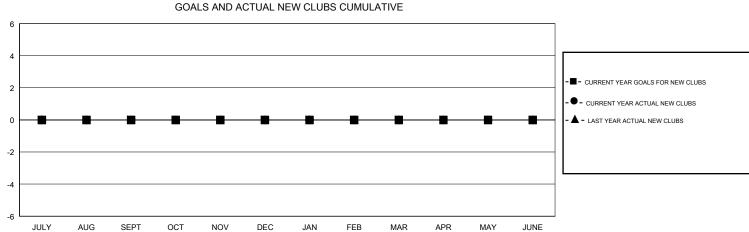
MONTHLY MEMBERSHIP PROGRESS REPORT


District 28 U

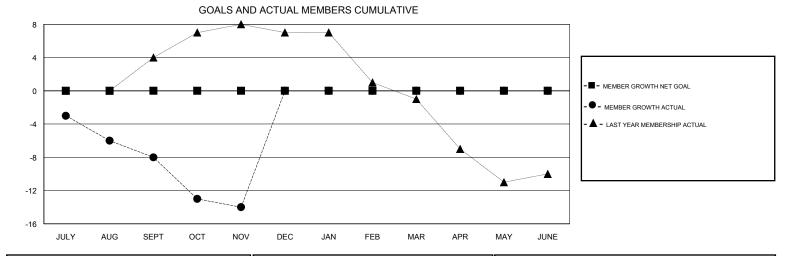
Results as of: 11/30/2017

WILLIAM PHILLIPI GMT:

GMT: WILLIAM PHILLIPI			LOCATION UTAH				GMT CA	
	Club)S		Members				
	RESULTS FOR	R 2017-2018		RESULTS FOR 2017-2018				
QUARTER	NEW CLUB GOAL	NEW CLUBS	DROPPED CLUBS	QUARTER	MEMBER GROWTH NET GOAL	MEMBER GROWTH ACTUAL	DROPPED MEMBERS ACTUAL (including transfers)	
JULY/AUG/SEPT	0	0	0	JULY/AUG/SEPT	0	7	14	
OCT/NOV/DEC	0	0	0	OCT/NOV/DEC	0	3	9	
JAN/FEB/MAR	0	0	0	JAN/FEB/MAR	0	0	0	
APR/MAY/JUNE	0	0	0	APR/MAY/JUNE	0	0	0	







DROPPED MEMBERS Women Percentage Fiscal Year Goal: 0% DECEASED 1 CLICK HERE FOR CUMULATIVE TOTAL FAMILY UNIT MEMBERS	DROPPED CLUBS: 0	7 CLUBS OF 31 ADDED 1 OR MORE NEW MEMBERS	GENDER DISTRIBUTION MALE 388 (73.48%) FEMALE 140 (26.52%)	
	DROPPED MEMBERS		Women Percentage Fiscal Year Goal: 0%	
	DECEASED 1		TOTAL FAMILY UNIT MEMBERS	111
CLUB CANCELLED 0 <u>MEMBERSHIP DATA</u>	CLUB CANCELLED 0			56
OTHER 22 FAMILY MEMBERS PAYING HALF	OTHER 22	2		50
TOTAL 23	TOTAL 23	3		